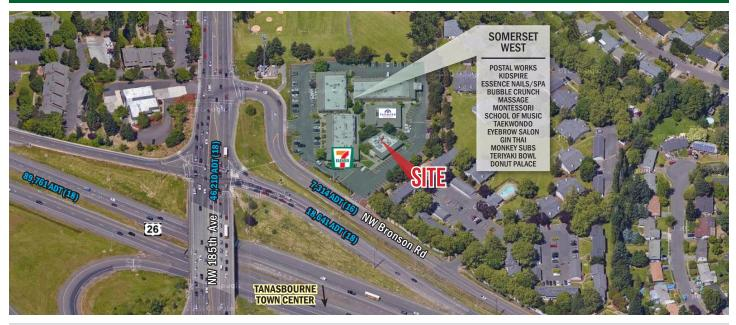
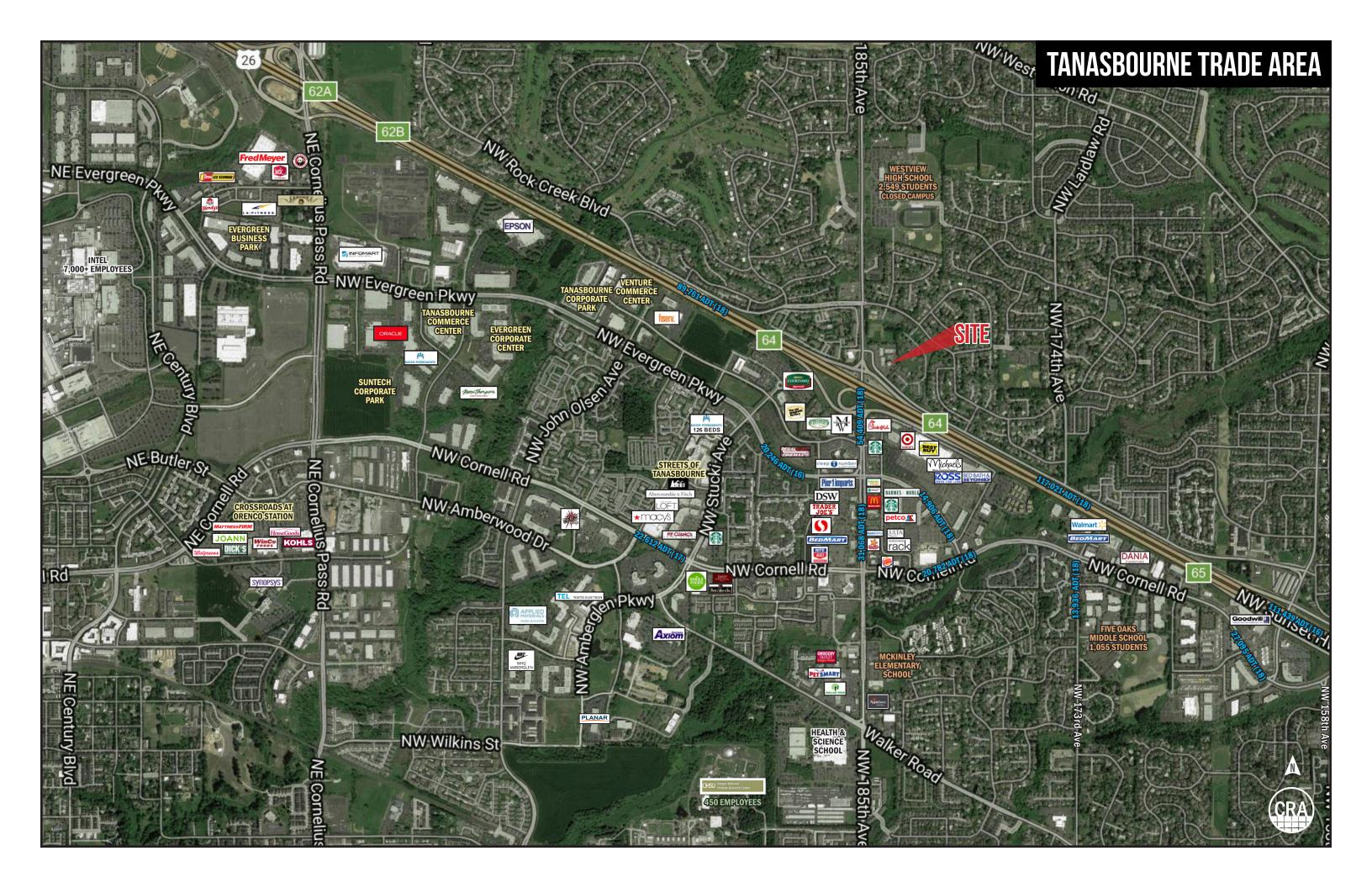
# FOR LEASE | TANASBOURNE



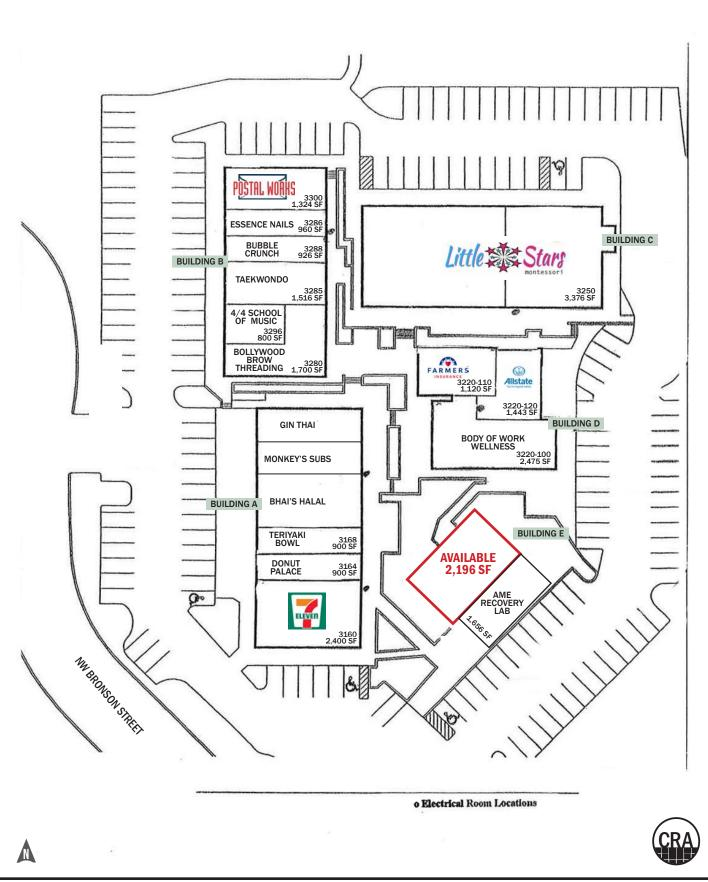
| LOCATION         | 3190 NW 185th Avenue, Portland, Oregon  |          |           |           |
|------------------|---|----------|-----------|-----------|
| AVAILABLE SPACES | 2,196 SF  |          |           |           |
| RENTAL RATE      | \$28.00/SF/YR, NNN  |          |           |           |
| COMMENTS         | <ul> <li>Located just off NW 185th Ave and Hwy 26.</li> <li>Newly constructed building.</li> <li>Area tenants include Trader Joes, Safeway, DSW, Target, Best Buy, Ross,<br/>Nordstrom Rack and Bed Bath and Beyond.</li> <li>Affluent neighborhood with the average income at nearly \$100,000 per household.</li> </ul> |          |           |           |
| TRAFFIC COUNTS   | <b>185th Ave</b> - 46,210 ADT (18)<br><b>Hwy 26</b> - 89,761 ADT (18)<br><b>Bronson</b> - 7,314 ADT (16)  |          |           |           |
| DEMOGRAPHICS     |   | 1 MILE   | 3 MILE    | 5 MILE    |
|                  | Estimated Population 2019   | 22,635   | 132,886   | 267,007   |
|                  | Population Forecast 2024  | 24,012   | 140,243   | 281,351   |
|                  | Average HH Income   | \$99,882 | \$115,109 | \$113,236 |
|                  | Employees   | 9,417    | 40,767    | 94,308    |
|                  | Source: Regis – SitesUSA (2019)   |          |           |           |

**GEORGE MACOUBRAY** | george@cra-nw.com **NICK STANTON** | nick@cra-nw.com 503.274.0211 Commercial Realty Advisors NW LLC 733 SW Second Avenue, Suite 200 Portland, Oregon 97204 www.cra-nw.com Licensed brokers in Oregon & Washington

The information herein has been obtained from sources we deem reliable. We do not, however, guarantee its accuracy. All information should be verified prior to purchase/leasing. View the Real Estate Agency Pamphlet by visiting our website, www.cra-nw.com/home/agency-disclosure.html. CRA PRINTS WITH 30% POST-CONSUMER, RECYCLED-CONTENT MATERIAL.

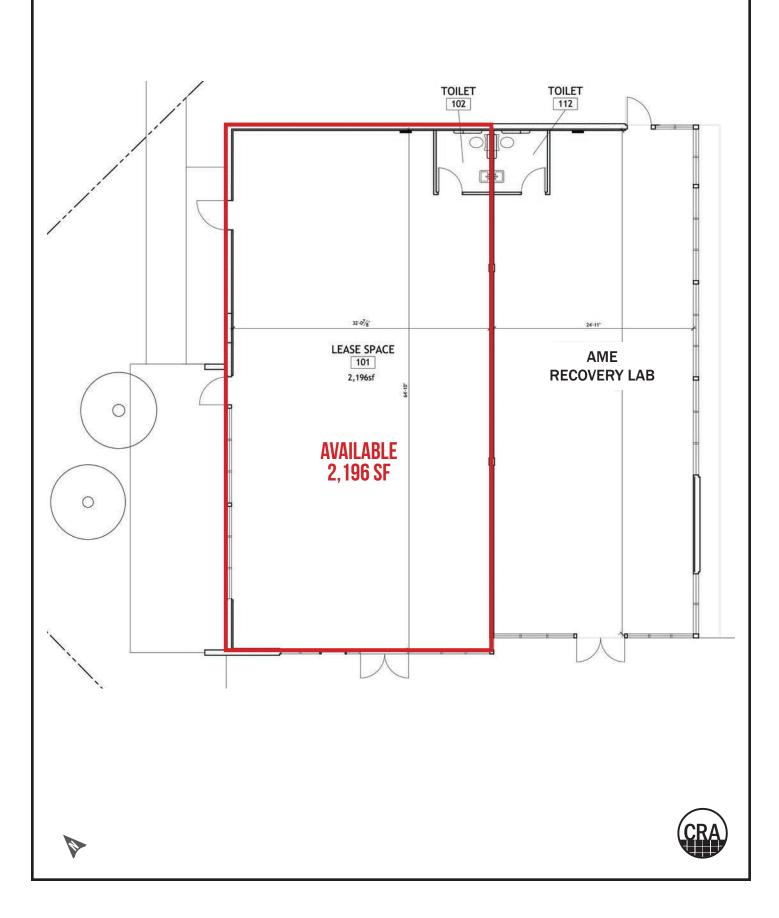


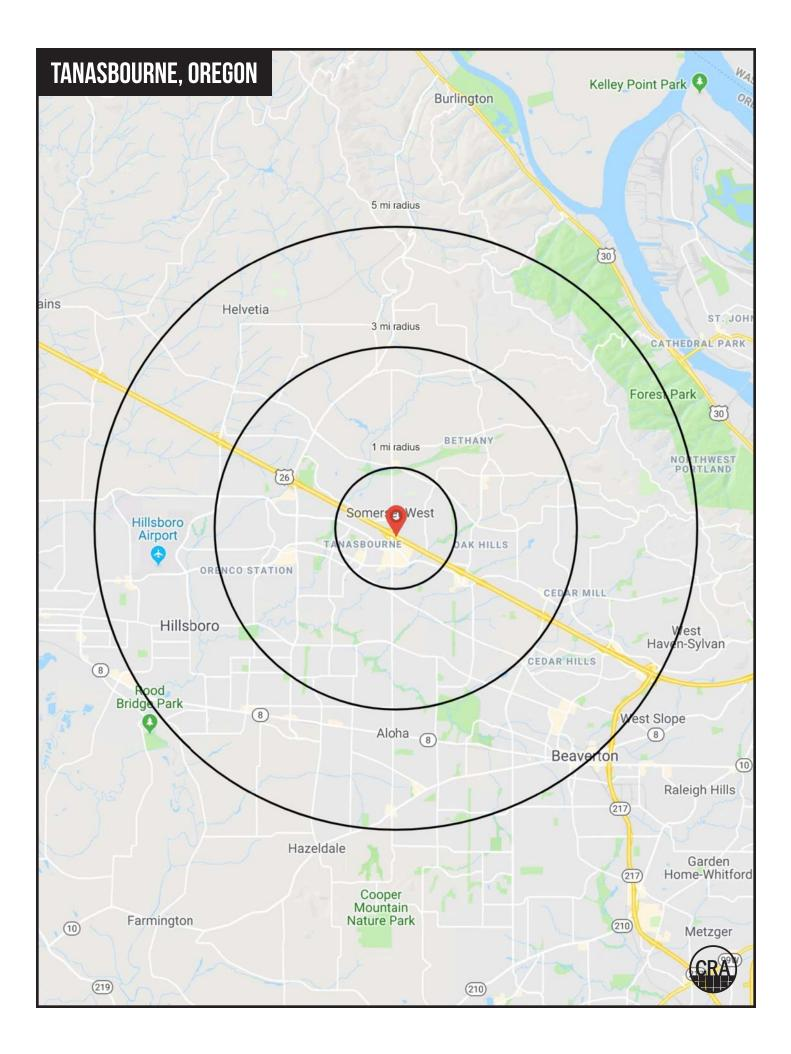
# SITE PLAN | SOMERSET WEST



The information contained herein has been obtained from sources Commercial Realty Advisors NW LLC deems reliable. We have no reason to doubt its accuracy, but Commercial Realty Advisors NW LLC does not guarantee the information. The prospective buyer or tenant should carefully verify all information obtained herein.

# **BUILDING PLAN | SOMERSET WEST**





# FULL PROFILE

# 2000-2010 Census, 2019 Estimates with 2024 Projections

Calculated using Weighted Block Centroid from Block Groups

Lat/Lon: 45.5429/-122.8659

| Som  | erset West                                 |          | <b>.</b>  |           |  |
|--|--|----------|-----------|-----------|--|
| 1 mi radius 3 mi radius 5 mi radius Portland, OR 97229 |  |          |           |           |  |
| POPULATION   | 2019 Estimated Population                  | 22,635   | 132,886   | 267,007   |  |
|  | 2024 Projected Population                  | 24,012   | 140,243   | 281,351   |  |
|  | 2010 Census Population                     | 20,232   | 108,505   | 225,577   |  |
|  | 2000 Census Population                     | 17,945   | 83,356    | 181,622   |  |
|  | Projected Annual Growth 2019 to 2024       | 1.2%     | 1.1%      | 1.1%      |  |
| ш  | Historical Annual Growth 2000 to 2019      | 1.4%     | 3.1%      | 2.5%      |  |
|  | 2019 Estimated Households                  | 9,699    | 52,070    | 102,049   |  |
| HOUSEHOLDS   | 2024 Projected Households                  | 10,362   | 55,294    | 108,323   |  |
| 101  | 2010 Census Households                     | 8,602    | 42,195    | 85,504    |  |
| SEI  | 2000 Census Households                     | 7,726    | 32,552    | 69,373    |  |
| NO   | Projected Annual Growth 2019 to 2024       | 1.4%     | 1.2%      | 1.2%      |  |
| I  | Historical Annual Growth 2000 to 2019      | 1.3%     | 3.2%      | 2.5%      |  |
|  | 2019 Est. Population Under 10 Years        | 11.5%    | 12.5%     | 12.6%     |  |
|  | 2019 Est. Population 10 to 19 Years        | 10.3%    | 12.0%     | 12.4%     |  |
|  | 2019 Est. Population 20 to 29 Years        | 20.3%    | 14.3%     | 14.2%     |  |
| щ  | 2019 Est. Population 30 to 44 Years        | 25.5%    | 24.9%     | 24.2%     |  |
| AGE  | 2019 Est. Population 45 to 59 Years        | 16.6%    | 18.4%     | 18.6%     |  |
|  | 2019 Est. Population 60 to 74 Years        | 10.7%    | 13.3%     | 13.2%     |  |
|  | 2019 Est. Population 75 Years or Over      | 5.2%     | 4.6%      | 4.7%      |  |
|  | 2019 Est. Median Age                       | 34.3     | 36.1      | 35.9      |  |
| S  | 2019 Est. Male Population                  | 49.0%    | 49.7%     | 49.9%     |  |
| ATU<br>R   | 2019 Est. Female Population                | 51.0%    | 50.3%     | 50.1%     |  |
| TAL STATUS<br>GENDER                                   | 2019 Est. Never Married                    | 32.0%    | 29.9%     | 30.5%     |  |
| AL<br>SEN  | 2019 Est. Now Married                      | 50.2%    | 53.3%     | 51.6%     |  |
| MARITAL<br>& GEN                                       | 2019 Est. Separated or Divorced            | 14.8%    | 13.7%     | 14.8%     |  |
| MA   | 2019 Est. Widowed                          | 3.0%     | 3.1%      | 3.0%      |  |
|  | 2019 Est. HH Income \$200,000 or More      | 8.0%     | 12.2%     | 11.3%     |  |
|  | 2019 Est. HH Income \$150,000 to \$199,999 | 10.4%    | 12.5%     | 11.9%     |  |
|  | 2019 Est. HH Income \$100,000 to \$149,999 | 18.6%    | 19.9%     | 19.3%     |  |
|  | 2019 Est. HH Income \$75,000 to \$99,999   | 20.5%    | 17.6%     | 17.4%     |  |
|  | 2019 Est. HH Income \$50,000 to \$74,999   | 18.4%    | 15.7%     | 16.2%     |  |
| INCOME   | 2019 Est. HH Income \$35,000 to \$49,999   | 10.6%    | 8.8%      | 9.5%      |  |
| <sup>o</sup>   | 2019 Est. HH Income \$25,000 to \$34,999   | 6.3%     | 5.5%      | 5.7%      |  |
| Z  | 2019 Est. HH Income \$15,000 to \$24,999   | 3.7%     | 3.8%      | 4.4%      |  |
|  | 2019 Est. HH Income Under \$15,000         | 3.5%     | 3.9%      | 4.4%      |  |
|  | 2019 Est. Average Household Income         | \$99,882 | \$115,109 | \$113,236 |  |
|  | 2019 Est. Median Household Income          | \$88,192 | \$98,602  | \$95,442  |  |
|  | 2019 Est. Per Capita Income                | \$42,919 | \$45,165  | \$43,348  |  |
|  | 2019 Est. Total Businesses                 | 835      | 3,502     | 7,886     |  |
|  | 2019 Est. Total Employees                  | 9,417    | 40,767    | 94,308    |  |

page 1 of 3

Demographic Source: Applied Geographic Solutions 10/2019, TIGER Geography

RF1

# FULL PROFILE

# 2000-2010 Census, 2019 Estimates with 2024 Projections

Calculated using Weighted Block Centroid from Block Groups

Lat/Lon: 45.5429/-122.8659

| -40 - 20       | 11. 43.3429/-122.0039                            |             |             | RF1         |
|----------------|--|-------------|-------------|-------------|
| Some           | erset West                                       | 1 mi radius | 3 mi radius | 5 mi radius |
| Portla         | and, OR 97229                                    |             | 5 mi raulus | o mi radius |
|                | 2019 Est. White                                  | 62.9%       | 64.7%       | 67.1%       |
|                | 2019 Est. Black                                  | 3.5%        | 3.1%        | 3.0%        |
| RACE           | 2019 Est. Asian or Pacific Islander              | 23.0%       | 22.4%       | 16.9%       |
| R              | 2019 Est. American Indian or Alaska Native       | 0.6%        | 0.5%        | 0.7%        |
|                | 2019 Est. Other Races                            | 10.1%       | 9.3%        | 12.3%       |
| ပ              | 2019 Est. Hispanic Population                    | 2,420       | 13,672      | 41,582      |
| HISPANIC       | 2019 Est. Hispanic Population                    | 10.7%       | 10.3%       | 15.6%       |
| SP/            | 2024 Proj. Hispanic Population                   | 11.0%       | 10.6%       | 16.0%       |
| H              | 2010 Hispanic Population                         | 9.7%        | 10.9%       | 15.2%       |
|                | 2019 Est. Adult Population (25 Years or Over)    | 15,747      | 92,355      | 184,124     |
| or Older)      | 2019 Est. Elementary (Grade Level 0 to 8)        | 1.9%        | 2.4%        | 3.5%        |
| ults 25 or Old | 2019 Est. Some High School (Grade Level 9 to 11) | 3.0%        | 3.2%        | 4.0%        |
| 5              | 2019 Est. High School Graduate                   | 14.3%       | 13.7%       | 15.7%       |
| Adults 25      | 2019 Est. Some College                           | 18.7%       | 18.5%       | 19.9%       |
| i ti           | 2019 Est. Associate Degree Only                  | 10.9%       | 9.0%        | 9.5%        |
| Ad             | 2019 Est. Bachelor Degree Only                   | 28.1%       | 30.5%       | 28.4%       |
| Ŭ              | 2019 Est. Graduate Degree                        | 23.1%       | 22.8%       | 19.1%       |
| ር              | 2019 Est. Total Housing Units                    | 9,967       | 53,049      | 103,957     |
| NIX<br>N       | 2019 Est. Owner-Occupied                         | 35.1%       | 54.5%       | 56.6%       |
| HOUSING        | 2019 Est. Renter-Occupied                        | 62.2%       | 43.7%       | 41.6%       |
| Ĭ              | 2019 Est. Vacant Housing                         | 2.7%        | 1.8%        | 1.8%        |
| ٨              | 2019 Homes Built 2010 or later                   | 5.7%        | 10.8%       | 9.4%        |
| Built by Year  | 2019 Homes Built 2000 to 2009                    | 18.4%       | 22.5%       | 19.2%       |
| ž              | 2019 Homes Built 1990 to 1999                    | 28.0%       | 28.7%       | 24.3%       |
| Ë,             | 2019 Homes Built 1980 to 1989                    | 14.6%       | 11.9%       | 11.5%       |
| Ĩ              | 2019 Homes Built 1970 to 1979                    | 19.9%       | 14.6%       | 18.6%       |
|                | 2019 Homes Built 1960 to 1969                    | 7.6%        | 5.6%        | 7.3%        |
| HOMES          | 2019 Homes Built 1950 to 1959                    | 1.3%        | 1.8%        | 4.2%        |
| £              | 2019 Homes Built Before 1949                     | 1.9%        | 2.5%        | 3.7%        |
|                | 2019 Home Value \$1,000,000 or More              | 0.4%        | 1.0%        | 1.6%        |
|                | 2019 Home Value \$500,000 to \$999,999           | 17.6%       | 32.2%       | 31.0%       |
|                | 2019 Home Value \$400,000 to \$499,999           | 31.5%       | 27.6%       | 24.1%       |
| ~              | 2019 Home Value \$300,000 to \$399,999           | 37.8%       | 34.4%       | 34.0%       |
| ШО             | 2019 Home Value \$200,000 to \$299,999           | 14.6%       | 16.6%       | 18.0%       |
| AL             | 2019 Home Value \$150,000 to \$199,999           | 2.0%        | 1.9%        | 2.2%        |
| ><br>Ш         | 2019 Home Value \$100,000 to \$149,999           | 1.7%        | 1.4%        | 1.4%        |
| HOME VALUES    | 2019 Home Value \$50,000 to \$99,999             | 0.7%        | 1.8%        | 1.3%        |
| T              | 2019 Home Value \$25,000 to \$49,999             | 0.9%        | 0.9%        | 0.8%        |
|                | 2019 Home Value Under \$25,000                   | 1.1%        | 1.3%        | 1.3%        |
|                | 2019 Median Home Value                           | \$388,819   | \$417,741   | \$420,447   |
|                | 2019 Median Rent                                 | \$1,319     | \$1,304     | \$1,274     |

Demographic Source: Applied Geographic Solutions 10/2019, TIGER Geography

# FULL PROFILE

2000-2010 Census, 2019 Estimates with 2024 Projections

Calculated using Weighted Block Centroid from Block Groups

# Lat/Lon: 45.5429/-122.8659

| Somerset West  |  |             |             |             |
|--|--|-------------|-------------|-------------|
| Porti  | and, OR 97229                                      | 1 mi radius | 3 mi radius | 5 mi radius |
| LABOR FORCE  | 2019 Est. Labor Population Age 16 Years or Over    | 18,617      | 106,175     | 212,379     |
|  | 2019 Est. Civilian Employed                        | 70.5%       | 69.3%       | 69.0%       |
|  | 2019 Est. Civilian Unemployed                      | 1.7%        | 2.3%        | 2.3%        |
|  | 2019 Est. in Armed Forces                          | -           | 0.1%        | -           |
|  | 2019 Est. not in Labor Force                       | 27.9%       | 28.2%       | 28.6%       |
| ₹  | 2019 Labor Force Males                             | 48.8%       | 49.2%       | 49.4%       |
|  | 2019 Labor Force Females                           | 51.2%       | 50.8%       | 50.6%       |
|  | 2019 Occupation: Population Age 16 Years or Over   | 13,117      | 73,591      | 146,637     |
|  | 2019 Mgmt, Business, & Financial Operations        | 16.3%       | 18.3%       | 18.2%       |
|  | 2019 Professional, Related                         | 33.6%       | 35.2%       | 30.8%       |
| NO   | 2019 Service                                       | 16.1%       | 13.8%       | 15.7%       |
| AT   | 2019 Sales, Office                                 | 21.4%       | 19.8%       | 19.4%       |
| ÜP   | 2019 Farming, Fishing, Forestry                    | 0.2%        | 0.5%        | 0.6%        |
| OCCUPATION   | 2019 Construction, Extraction, Maintenance         | 4.2%        | 4.0%        | 5.0%        |
|  | 2019 Production, Transport, Material Moving        | 8.3%        | 8.5%        | 10.3%       |
|  | 2019 White Collar Workers                          | 71.3%       | 73.2%       | 68.4%       |
|  | 2019 Blue Collar Workers                           | 28.7%       | 26.8%       | 31.6%       |
| z  | 2019 Drive to Work Alone                           | 76.1%       | 73.3%       | 72.0%       |
| TRANSPORTATION<br>TO WORK  | 2019 Drive to Work in Carpool                      | 8.6%        | 9.9%        | 10.1%       |
| ĮΣΫ  | 2019 Travel to Work by Public Transportation       | 5.5%        | 7.4%        | 7.3%        |
| N N N  | 2019 Drive to Work on Motorcycle                   | 0.3%        | 0.2%        | 0.2%        |
| P S S  | 2019 Walk or Bicycle to Work                       | 4.8%        | 3.7%        | 3.9%        |
| NA<br>Na<br>Na<br>Na<br>Na<br>Na<br>Na<br>Na<br>Na<br>Na<br>Na<br>Na<br>Na<br>Na | 2019 Other Means                                   | 0.4%        | 0.4%        | 0.4%        |
| Ĕ  | 2019 Work at Home                                  | 4.3%        | 5.1%        | 6.0%        |
| Ξ  | 2019 Travel to Work in 14 Minutes or Less          | 35.2%       | 26.9%       | 25.0%       |
| TIME   | 2019 Travel to Work in 15 to 29 Minutes            | 38.6%       | 39.0%       | 39.4%       |
| ΈL   | 2019 Travel to Work in 30 to 59 Minutes            | 28.6%       | 30.9%       | 31.4%       |
| TRAVEL   | 2019 Travel to Work in 60 Minutes or More          | 5.6%        | 6.3%        | 6.3%        |
| Ë  | 2019 Average Travel Time to Work                   | 19.6        | 21.4        | 21.9        |
|  | 2019 Est. Total Household Expenditure              | \$680.13 M  | \$4.05 B    | \$7.83 B    |
| lш   | 2019 Est. Apparel                                  | \$24.32 M   | \$145.59 M  | \$281.28 M  |
| N N  | 2019 Est. Contributions, Gifts                     | \$39 M      | \$240.01 M  | \$462.57 M  |
| ۱ ۲  | 2019 Est. Education, Reading                       | \$22.38 M   | \$140.42 M  | \$269.65 M  |
| N N  | 2019 Est. Entertainment                            | \$38.63 M   | \$233.2 M   | \$450.69 M  |
|  | 2019 Est. Food, Beverages, Tobacco                 | \$104.17 M  | \$613.46 M  | \$1.19 B    |
| l R  | 2019 Est. Furnishings, Equipment                   | \$24.01 M   | \$144.56 M  | \$279.42 M  |
| ME   | 2019 Est. Health Care, Insurance                   | \$60.95 M   | \$361.38 M  | \$701.26 M  |
| CONSUMER EXPENDITURE   | 2019 Est. Household Operations, Shelter, Utilities | \$220.38 M  | \$1.3 B     | \$2.52 B    |
| l õ  | 2019 Est. Miscellaneous Expenses                   | \$12.83 M   | \$76.74 M   | \$148.38 M  |
| ľ  | 2019 Est. Personal Care                            | \$9.15 M    | \$54.43 M   | \$105.28 M  |
|  | 2019 Est. Transportation                           | \$124.31 M  | \$736.91 M  | \$1.43 B    |

RF1

page 3 of 3

Demographic Source: Applied Geographic Solutions 10/2019, TIGER Geography



# INITIAL AGENCY DISCLOSURE (OAR 863-015-215(4))

Consumers: This pamphlet describes the legal obligations of Oregon real estate licensees to consumers. Real estate brokers and principal real estate brokers are required to provide this information to you when they first contact you. A licensed real estate broker or principal broker need not provide the pamphlet to a party who has, or may be reasonably assumed to have, received a copy of the pamphlet from another broker. This pamphlet is informational only. Neither the pamphlet nor its delivery to you may be interpreted as evidence of intent to create an agency relationship between you and a broker or a principal broker.

### **Real Estate Agency Relationships**

An "agency" relationship is a voluntary legal relationship in which a licensed real estate broker or principal broker (the "agent") agrees to act on behalf of a buyer or a seller (the "client") in a real estate transaction. Oregon law provides for three types of agency relationships between real estate agents and their clients:

- Seller's Agent -- Represents the seller only.
- Buyer's Agent -- Represents the buyer only.
- *Disclosed Limited Agent* -- Represents both the buyer and seller, or multiple buyers who want to purchase the same property. This can be done only with the written permission of all clients.

The actual agency relationships between the seller, buyer and their agents in a real estate transaction must be acknowledged at the time an offer to purchase is made. Please read this pamphlet carefully before entering into an agency relationship with a real estate agent.

### Definition of "Confidential Information"

Generally, licensees must maintain confidential information about their clients. "Confidential information" is information communicated to a real estate licensee or the licensee's agent by the buyer or seller of one to four residential units regarding the real property transaction, including but not limited to price, terms, financial qualifications or motivation to buy or sell. "Confidential information" does not mean information that:

- The buyer instructs the licensee or the licensee's agent to disclose about the buyer to the seller, or the seller instructs the licensee or the licensee's agent to disclose about the seller to the buyer; and
- 2. The licensee or the licensee's agent knows or should know failure to disclose would constitute fraudulent representation.

## Duties and Responsibilities of a Seller's Agent

Under a written listing agreement to sell property, an agent represents only the seller unless the seller agrees in writing to allow the agent to also represent the buyer.

An agent who represents only the seller owes the following affirmative duties to the seller, the other parties and the other parties' agents involved in a real estate transaction:

- 1. To deal honestly and in good faith;
- To present all written offers, notices and other communications to and from the parties in a timely manner without regard to whether the property is subject to a contract for sale or the buyer is already a party to a contract to purchase; and
- 3. To disclose material facts known by the agent and not apparent or readily ascertainable to a party.

A seller's agent owes the seller the following affirmative duties:

- 1. To exercise reasonable care and diligence;
- 2. To account in a timely manner for money and property received from or on behalf of the seller;
- To be loyal to the seller by not taking action that is adverse or detrimental to the seller's interest in a transaction:
- To disclose in a timely manner to the seller any conflict of interest, existing or contemplated;
- To advise the seller to seek expert advice on matters related to the transaction that are beyond the agent's expertise;
- To maintain confidential information from or about the seller except under subpoena or court order, even after termination of the agency relationship; and
- Unless agreed otherwise in writing, to make a continuous, good faith effort to find a buyer for the property, except that a seller's agent is not required to seek additional offers to purchase the property while the property is subject to a contract for sale.

None of these affirmative duties of an agent may be waived, except (7). The affirmative duty listed in (7) can only be waived by written agreement between seller and agent.

Under Oregon law, a seller's agent may show properties owned by another seller to a prospective buyer and may list competing properties for sale without breaching any affirmative duty to the seller.

Unless agreed to in writing, an agent has no duty to investigate matters that are outside the scope of the agent's expertise, including but not limited to investigation of the condition of property, the legal status of the title or the seller's past conformance with law.

### Duties and Responsibilities of a Buyer's Agent

An agent, other than the seller's agent, may agree to act as the buyer's agent only. The buyer's agent is not representing the seller, even if the buyer's agent is receiving compensation for services rendered, either in full or in part, from the seller or through the seller's agent.

An agent who represents only the buyer owes the following affirmative duties to the buyer, the other parties and the other parties' agents involved in a real estate transaction:

- 1. To deal honestly and in good faith;
- To present all written offers, notices and other communications to and from the parties in a timely manner without regard to whether the property is subject to a contract for sale or the buyer is already a party to a contract to purchase; and
- To disclose material facts known by the agent and not apparent or readily ascertainable to a party.

A buyer's agent owes the buyer the following affirmative duties:

- To exercise reasonable care and diligence;
   To account in a timely manner for money and property received from or on behalf of the buyer;
- To be loyal to the buyer by not taking action that is adverse or
- detrimental to the buyer's interest in a transaction;
- To disclose in a timely manner to the buyer any conflict of interest, existing or contemplated;
- To advise the buyer to seek expert advice on matters related to the transaction that are beyond the agent's expertise;
- To maintain confidential information from or about the buyer except under subpoena or court order, even after termination of the agency relationship; and
- Unless agreed otherwise in writing, to make a continuous, good faith effort to find property for the buyer, except that a buyer's agent is not required to seek additional properties for the buyer while the buyer is subject to a contract for purchase.

None of these affirmative duties of an agent may be waived, except (7). The affirmative duty listed in (7) can only be waived by written agreement between buyer and agent.

Under Oregon law, a buyer's agent may show properties in which the buyer is interested to other prospective buyers without breaching an affirmative duty to the buyer.

Unless agreed to in writing, an agent has no duty to investigate matters that are outside the scope of the agent's expertise, including but not limited to investigation of the condition of property, the legal status of the title or the seller's past conformance with law.

Duties and Responsibilities of an Agent Who Represents More than One Client in a Transaction

One agent may represent both the seller and the buyer in the same transaction, or multiple buyers who want to purchase the same property, only under a written "Disclosed Limited Agency Agreement" signed by the seller and buyer(s).

Disclosed Limited Agents have the following duties to their clients:

- a. To the seller, the duties listed above for a seller's agent;
- b. To the buyer, the duties listed above for a buyer's agent; and
- c. To both buyer and seller, except with express written permission of the respective person, the duty not to disclose to the other person:
  - i. That the seller will accept a price lower or terms less
  - favorable than the listing price or terms;
  - ii. That the buyer will pay a price greater or terms more favorable than the offering price or terms; or
  - iii. Confidential information as defined above.

Unless agreed to in writing, an agent has no duty to investigate matters that are outside the scope of the agent's expertise.

When different agents associated with the same principal broker (a real estate licensee who supervises other agents) establish agency relationships with different parties to the same transaction, only the principal broker will act as a Disclosed Limited Agent for both the buyer and seller. The other agents continue to represent only the party with whom the agents have already established an agency relationship unless all parties agree otherwise in writing. The principal real estate broker and the real estate licensees representing either seller or buyer shall owe the following duties to the seller and buyer:

- 1. To disclose a conflict of interest in writing to all parties;
- 2. To take no action that is adverse or detrimental to either party's interest in the transaction; and
- To obey the lawful instructions of both parties.

No matter whom they represent, an agent must disclose information the agent knows or should know that failure to disclose would constitute fraudulent misrepresentation.

You are encouraged to discuss the above information with the licensee delivering this pamphlet to you. If you intend for that licensee, or any other Oregon real estate licensee, to represent you as a Seller's Agent, Buyer's Agent, or Disclosed Limited Agent, you should have a specific discussion with the agent about the nature and scope of the agency relationship. Whether you are a buyer or seller, you cannot make a licensee your agent without the licensee's knowledge and consent, and an agent cannot make you a client without your knowledge and consent.